
Monsher Hydrant Valves







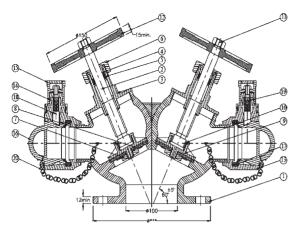


Turn on safety, whenever you want.

Monsher India Safety Equipments is proud to present the nation's leading single and double valve fire hydrants.

Manufactured with the best materials and made to the highest standards, these are the hydrants to turn to when you want safety delivered.

DOUBLE CONTROLLED HYDRANT VALVE



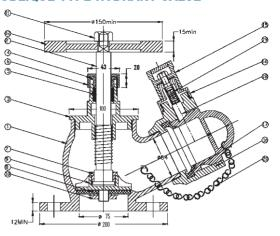
FLANGE DIMENSION:-

FLANGE	PCD	HOLES	HOLES
220 MM	180	8	19 MM

NO.	ITEM DESCRIPTION	MATERIAL SPECIFICATION
1	BODY	IGM
2	SPINDLE	BRASS
3	BONNET	LTB-2.
4	GLAND BUSH	LTB-2.
5	GLAND PACKING	ASBESTOSE ROPE
6	GLAND NUT	LTB-2.
7	CHECK NUT (SPINDLE)	LTB-2.
8	SEAT WASHER	RUBBER
9	STOP VALVE	LTB-2.
10	SEAT CHECK NUT	LTB-2.
11	HEX. NUT	M.S.
12	HAND WHEEL	C.I.
13	FEMALE OUTLET	LTB-2.
14	LOWER LUG	LTB-2.
15	UPPER LUG	LTB-2.
16	BLANK CAP	G.M. / P.V.C.
17	RUBBER RING	RUBBER
18	CHAIN	GALVANISED

Description	63mm Double Type B.	Controlled Hydrant Valve	Data Sheet No. MON/HYD/002	
Reference Standar	rd Type B		Size: 63mm	
Material Specifica	tion			
Part List	Material of Co	nstruction		
Body	GM / CI			
Spindle	Brass / SS			
Spring	Phosphor Bron	ze Wire / SS Wire		
Hand Wheel	C.I.			
Washer Rubber				
Connection				
Flange Inlet		100mm NB		
Female Inst. Outlet	63mm Female	Inst. Adaptor		
Inspection & Testi	ng			
Hydrostatic Test Pre	essure			
Water Ti	ghtness	14 kgf	/cm2	
Body		21 kgf	/cm2	
Flow Test		1800 LPM Min at 7 kgf/cm2		
Manufacturers Test	Certificate	Yes		
Finish				
Body Wheel		Painted by Fire Red Colour		
		Painted by Black Paint		
Parts		Polished	Polished	
Marking				
Brand Name Size Year Warranty & Guarantee		MONSHER		
		63mm		
		Year of Manufacturing		
		12 Months from the date of	supply	

OBLIQUE TYPE HYDRANT VALVE



FLANGE DIMENSION:-

FLANGE	PCD	HOLES	HOLES
200 MM	160	4	19 MM

NO.	ITEM DESCRIPTION	MATERIAL SPECIFICATION	
NO.	HEW DESCRIPTION	GUN METAL	
1	BODY	G.M.	
2	SPINDLE	Brass	
3	BONNET	G. M.	
4	GLAND BUSH	Brass	
5	GLAND PACKING	ASBESTOSE ROPE	
6	GLAND NUT	Brass	
7	CHECK NUT (SPINDLE)	Brass	
8	SEAT WASHER	RUBBER IS:937	
9	STOP VALVE	Brass	
10	SEAT CHECK NUT	Brass	
11	HEX. NUT	M.S.	
12	HAND WHEEL	C.I.	
13	FEMALE OUTLET	G. M.	
14	LOWER LUG	G. M.	
15	UPPER LUG	G. M.	
16	BLANK CAP	ABS	
17	RUBBER RING	RUBBER IS:937	
18	CAM TOOTH	Brass	
19	CHAIN	GALVANISED	

TECHNICAL DATA SHEET

Description	63mm Oblique Type F Valve having 65mm NI		Data Sheet No. MON/HYD/001	
Reference Standar	d Type -A		Size: 63mm	
Material Specificat	ion			
Part List	Material of Construct	tion		
Body	GM/S5			
Spindle BRASS				
Spring	Phosphor Bronze Wire	/ SS Wire		
Hand Wheel	C.I.			
Washer Rubber				
Connection				
Flange Inlet	6	5mm NB		
Female Inst. Outlet	63mm Female Inst. Ac	laptor		
Inspection & Testir	ıg			
Hydrostatic Test Pressure				
Water Tightness		14 kgf/cm2		
Body		21 kgf/cm2		
Flow Test	9	900 LPM Min at 7 kgf/cm2		
Manufacturers Test Certificate		es		
Finish				
Body		Painted by Fire Red Colour		
Wheel		Painted by Black Paint		
Parts		Polished		
Marking				
Brand Name Size		10NSHER		
		3mm		
Year	Υ	Year of Manufacturing		
Warranty & Guarar	itee 1	2 Months from the date of supply		

